# EXPONA

# **BEVEL LINE**

LUXURY VINYL TILES DEFINED

Covering a large expanse of a commercial interior, the choice of floorcovering can greatly influence the atmosphere that area evokes when people walk into it. Whether choosing between a subtle base for interior fixtures and fabrics, or an eye catching statement floor designed to engage and inspire, attention to detail is essential to achieve a high specification finish.

By developing an understanding of how natural materials are formed and react to the elements over time, we expertly bring together the key design features that make up all our collections; colour variation, authentic pattern formations, and complementary surface textures. Each component comes together to create a floorcovering that beautifully mimics natural flooring materials.

# **BEVEL LINE**

#### LUXURY VINYL TILES DEFINED

### WOOD

Featuring all of the intricate details and unique characteristics you would expect to see in real timber flooring, Expona Bevel Line wood effect planks are designed with authenticity in mind. The appearance of natural wood is carefully replicated using variable shades and tones, combined with individual grain and knot details and attractive surface textures to complement a wide variety of high-design commercial interiors.





2817 Scandinavian White Oak 184.2 x 1219.2mm Emboss: Wood structure





2818 Ashen Oak 184.2 x 1219.2mm Emboss: Wood structure










2823 Harewood Limed Oak 203.2 x 1219.2mm Emboss: Wood structure





のいい

00000





2998 Grey Ash 101.6 x 914.4mm Emboss: Fine wood structure





2819 Laurel Limed Oak 184.2 x 1219.2mm Emboss: Wood structure









2813 Blond Field Ash 76.2 x 914.4mm Emboss: Fine wood structure















203.2 x 1219.2mm Emboss: Wood structure

\*Planks are supplied in 3 widths. 36 planks (12 planks of each size: 76.2/101.6/152.4 x 914.4mm) per box





11

T





**2971** Light Oak 101.6 x 914.4mm Emboss: Fine wood structure





**2974** American Oak 101.6 x 914.4mm Emboss: Fine wood structure









**2821** Greenwich Oak 184.2 x 1219.2mm Emboss: Wood structure





**2815** Enriched Variety Oak\* 76.2/101.6/152.4 x 914.4mm Emboss: Fine wood structure









**2825** Honey Brushed Oak 203.2 x 1219.2mm Emboss: Wood structure

## 

#### would like to me

DEVELOPMENT FUND IGMEY GARITABLE TRUEY JP JACOBE CHARTABLE TRUEY THE JOIRNON FOUNDATION THE MONUMENT TRUET OGLEBHY CHARTABLE TRUEY THE COLUMN STANLE TRUEY CHARTABLE TRUET T

LIVERPOOL CITY COUNCIL PAUL HAMLYN POUNDATIO ENOWIELY MBC

RES UNIVERSITY

IN INTEL SEPARATION RETURN MACANIN NOTEL NUMERICYTRAVEL NOTEL NUMERICYTRAVEL CIETODIS ANTER STYLERCTY OL UNIFORM N LEP WEDDITIESTER HERORANCE GROC

to a legacy

ILLAN BASRY BER Of Theytre

playhouse.com



T

ALC: NOT







**2975** Rich Oak 101.6 x 914.4mm Emboss: Fine wood structure





**2976** French Nut Tree 101.6 x 914.4mm Emboss: Fine wood structure









2814 Rich Native Oak 76.2 x 914.4mm Emboss: Fine wood structure





**2822** Stained Heart Pine 184.2 x 1219.2mm Emboss: Wood structure





**2999** Smoked Chestnut 101.6 x 914.4mm Emboss: Fine wood structure





# **BEVEL LINE**

#### LUXURY VINYL TILES DEFINED

## S T O N E

An eclectic collection of time-honoured and modern man-made materials, Expona Bevel Line Stone stretches across an assortment of interior trends found in larger commercial spaces. Luxurious marble, weathered concrete and smooth limestone tiles offer a wide scope of interior design styles in a range of larger tile sizes, ideal for commercial areas.



#### S T O N E







**2826** Venetian Marble 457.2 x 914.4mm Emboss: Pitted stone structure



2827 Soho Marble 457.2 x 914.4mm Emboss: Pitted stone structure









2828 Weathered Concrete 457.2 x 914.4mm Emboss: Pitted stone structure





### S T O N E





**2981** Portland Stone 457.2 x 457.2mm Emboss: Fine stone structure





2829 Natural Tumbled Stone 304.8 x 914.4mm Emboss: Pitted stone structure









**2987** Wet Concrete 457.2 x 457.2mm Emboss: Fine stone structure S T O N E





2832 Bowden Grey Slate 304.8 x 914.4mm Emboss: Pitted stone structure





2831 Grey Tumbled Stone 304.8 x 914.4mm Emboss: Pitted stone structure









**2989** Black Limestone 457.2 x 457.2mm Emboss: Fine stone structure

# **BEVEL LINE**

#### LUXURY VINYL TILES DEFINED

## THE COLLECTIONS

The following spreads summarise the extensive Expona Bevel Line collection, featuring accurate product scans as well as detailing all tile and plank sizes. Designs that feature pattern variations are highlighted for easy identification, and the whole collection has been grouped by plank or tile size, so depending on the scale of the installation a suitable tile can be quickly selected.



## WOOD COLLECTION

#### **7.25" x 48"** 184.2 x 1219.2mm



## 4" x 36" 101.6 x 914.4mm 2998 Grey Ash 2971 Light Oak 2974 American Oak

2975 Rich Oak

2976 French Nut Tree

2999 Smoked Chestnut

#### **3" x 36"** 914.4mm

 $[ \frown ]$ 



### **8" x 48"** 203.2 x 1219.2mm



# SIZE MIX


Planks are supplied in 3 widths. 36 planks (12 planks of each size: 76.2/101.6/152.4 x 914.4mm) per box





**3/4/6" x 36"** 76.2/101.6/152.4 x 914.4mm

## STONE COLLECTION



Accurate authenticity is at the heart of Expona, representing the allure, distinction and unpredictability of natural timber and stone. To replicate these materials, the products may contain knots and variation in markings as part of their design. Although we endeavour to ensure the brochure print process represents the true colour of each product, we recommend you view an actual sample which we shall be pleased to supply, free of charge. Visit www.polyflor.com and follow the samples link for further details.

## EMBOSSES

Expona Bevel Line offers exceptional quality and a range of leading wood and stone designs as a result of extensive research and innovative product development. The combination of highclarity design film and faithful surface textures make Expona the supreme flooring choice.

The surface embossing developed for the Expona Bevel Line collection has been designed to precisely replicate the appearance and feel of real wood timbers and natural stone structures, which are then paired with corresponding designs for a premium finish.



Fine stone structure



Fine wood structure




Pitted stone structure

Wood structure

## INLAY STRIPS

Developed to add fine detailing and authenticity to an overall floorcovering, these inlay strips can be installed between tiles and planks to emphasise or accentuate the natural floor design. They can also create zones or highlight features, or add a bold graphic look to an interior.





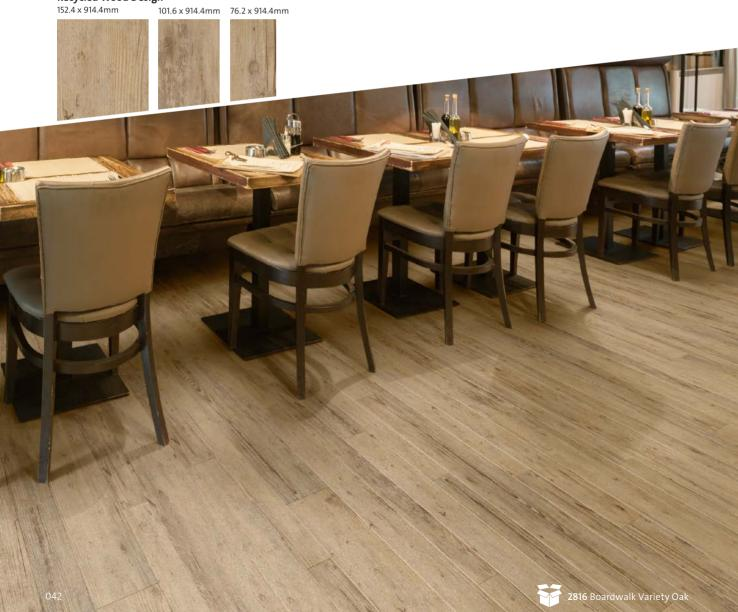




## DECORATIVE DESIGN FLOORS

The flexibility of Luxury Vinyl Tiles to be laid individually allows us to discover a wide assortment of flooring patterns. By using a single shade or combining different flooring tiles together in a variety of layouts, a stunning result can be achieved with little effort, whilst multi-sizes pre-packed design floors offer an out of the box solution that recreates the appearance of re-purposed timber.

### Recycled Wood Design



Full Plank Herringbone

With little or no cutting required, beautiful flooring installations such as herringbone and ships decking patterns can create eye-catching interiors, and the addition of inlay strips adds detailing to highlight areas or features.

### Ships Decking

## TECHNICAL DATA

Characteristics	Standards	Unit	EXPONA BEVEL LINE
Type of floorcovering	EN ISO 10582		Heterogeneous, PVC
Surface treatment			PUR
Total weight	EN ISO 23997	g/m²	4290
Performance classification	EN ISO 10874		23, 33, 42
Gauge	EN ISO 24346	mm	2.5
Wear layer thickness	EN ISO 24340	mm	0.55
Packaging plank size	EN ISO 24342	mm	48 @ 76.2 x 914.4 = 3.34 m <sup>2</sup> 36 @ 101.6 x 914.4 = 3.34 m <sup>2</sup> 15 @ 184.2 x 1219.2 = 3.37 m <sup>2</sup> 14 @ 203.2 x 1219.2 = 3.46 m <sup>2</sup>
Packaging size recycled wood designs	EN ISO 24342	mm	$\begin{array}{c} 12 @ 76.2 \times 914.4 \\ 12 @ 101.6 \times 914.4 \\ 12 @ 152.4 \times 914.4 \end{array} \right\} = 3.62 \text{ m}^2$
Packaging tile size	EN ISO 24342	mm	16 @ 457.2 x 457.2 = 3.34 m <sup>2</sup> 12 @ 304.8 x 914.4 = 3.34 m <sup>2</sup> 8 @ 457.2 x 914.4 = 3.34 m <sup>2</sup>
Dimensional stability	EN ISO 23999	%	< 0.1
Residual indentation	EN ISO 24343-1	mm	0.05**
Colour fastness to artificial light	EN ISO 105-B02	level	26
Behaviour to fire	EN 13501-1		Bfl - s1
Slip resistance	DIN 51130 EN 13893 AS 4586		R10 D5 R10
Impact sound reduction	EN ISO 10140-3	dB	2
Resistance to thermal conductivity	EN 12667 ISO 8302	m²k/w	0.02
Assessment of static electrical propensity	EN 1815	kV	<2
Chemical resistance	EN ISO 26987		•
Abrasion resistance	EN ISO 10582 EN 660-2		type I Group T
Castor chair suitability	ISO 4918		yes, type W, EN 12 529
Underfloor heating suitability	EN 1264-2		suitable max. 27 °C
VOC emissions	Indoor Air Comfort Gold FloorScore AgBB		Eurofins certified product Certified product Very low emissions
Environmental product declaration	EN 15804		DGNB Navigator www.dgnb-navigator.de

\* Resistant depending on concentration and time of exposure, in case of increased impact of oils, grease, acids, alkalis and other aggressive chemicals please contact us.

\*\* Averaged test value from current production



40% RECYCLABLE







sustainable construction via Environmental Product Declarations (EPDs)





## STRUCTURE

EXPONA tiles and planks consist of individual layers which are thermally pressed and feature a polyurethane reinforcement (PUR). EXPONA combines a vast range of authentic wood and stone designs alongside creative, innovative and abstract effects with the excellent easy-care characteristics of PVC flooring.

## Polyurethane Reinforcement (PUR)

The PUR treatment supports a simple cleaning regime.

### Wear layer

The embossed, 0.55mm, high-density and transparent layer is hard wearing and protects the design.

### **Decoration layer**

An innovative printing technique makes the high-clarity design film a true representation of natural materials.

## **Stabilisation layer**

Improved dimensional stability is achieved by minimising the effect of surrounding physical properties e.g. temperature fluctuations.

### Load-bearing layer

The basis for the long service life and high performance of EXPONA.

## HERE TO HELP

#### **ENVIRONMENT**

As a leading global manufacturer of high quality, high performance floorcoverings, Polyflor have demonstrated a high level of commitment to minimising the impact our products have on the environment, and endeavour to meet these requirements with a focus on sustainability and a healthy indoor climate.

All Expona flooring has the prescribed CE mark, as a European declaration of performance and is regularly tested to ensure the exceptional standards are continually met by external third parties including Eurofins, one of Europe's leading service providers in the field of analysis.

Through these annual external inspections, Eurofins have awarded Expona Bevel Line the Indoor Air Comfort Gold rating. This certificate is awarded to products with VOC emissions below any globally determined VOC limits. Expona Bevel Line is certified with FloorScore. BRE and LEED credits.

All Expona flooring is also 100% recyclable and contains average 40% recycled material, which is integrated into new flooring production insofar as is possible.

#### SUSTAINABILITY

As a member of ERFMI, the European Resilient Flooring Manufacturer's Institute, Polyflor, a company of James Halstead PLC, supports the ideal of sustainable construction and has made available an Environmental Product Declaration (EPD) for Expona Bevel Line. Expona floorcoverings have been assessed under the EN 15804 programme of the Institute for Construction and Environment (IBU) for the environmental assessment of buildings.

#### VISIT US ONLINE

Visit polyflor.com for detailed product and technical information on all flooring collections within the Polyflor portfolio. Our award winning website provides an easy to follow navigation system to help you find exactly what you are looking for, free downloads, and free product and literature samples which can be easily ordered through the website.

#### ORDER SAMPLES

Polyflor provide a complimentary product sample service so you can sample your choice of flooring before you make your final selection, and ensure you find the exact floorcovering you are looking for. To order your free sample of any Expona Bevel Line colour, visit the Polyflor website, call the dedicated Polyflor Samples Hotline on +44 (0) 161 767 2551 or speak with your local Polyflor provider.

#### CONTACT US

For general information on your specific project, either speak with your local Polyflor provider or contact us directly.

If you require additional detailed technical data, either visit polyflor.com and follow the links to the technical pages, contact Polyflor Customer Technical Services on +44 (0) 161767 1912 or email tech@polyflor.com.

#### POLYFLOR<sup>™</sup> INTERNATIONAL

#### Australia

Polyflor Australia Tel: +61 3 9215 4400 Tel: 1800 777 425 E-mail: sales@polyflor.com.au

#### Canada

Polyflor Canada Inc. Tel: +1 905 364 3000 E-mail: sales@polyflor.ca

#### China

Polyflor Hong Kong Tel: +(852) 2865 0101 E-mail: info@polyflor.com.hk

#### France

James Halstead France SAS Tel: +33 (0) 8 20 20 32 11 E-mail: info@jhfrance.fr

#### Germany

objectflor Art und Design Belags GmbH Tel: +49 (0) 2236 966 330 E-mail: info@objectflor.de

#### India Polyflor India Pvt Ltd Tel: +91 22 4023 2485 <u>E-mail: info@polyflor.co.in</u>

**Ireland** Polyflor Ireland Tel: +353 (1) 864 9304

### E-mail: salesireland@polyflor.com Middle East Polyflor FZE

Tel: +971 50 406 8114 E-mail: aelwakil@polyflorfze.ae

#### New Zealand

Polyflor New Zealand Ltd Tel: +64 9 269 1111 Tel: 0800 765 935 E-mail: sales@polyflor.co.nz

#### **Norway** Polyflor Nordic Tel: +47 23 00 84 00

E-mail: firmapost@polyflor.no

#### **Poland** Polflor Sp. Z o.o.

Tel: +48 (0) 61 820 3155 E-mail: polyflor@polflor.com.pl

#### South Africa Poly Sales Africa (Pty.) Ltd Tel: +27 (0) 11 609 3500 E-mail: info@polyflor.co.za

### Sweden FalckDesign AB

Tel: +46 (0) 300 15820 E-mail: info@falckdesign.com

### POLYFLOR<sup>™</sup> UK

Polyflor Ltd. PO Box 3, Radcliffe New Road Whitefield, Manchester, M45 7NR

UK Sales Direct: +44 (0) 161 767 1122 Export Sales Direct: +44 (0) 161 767 1913 UK Fax: +44 (0) 161 767 1128 Export Fax: +44 (0) 161 767 1166 Technical Support: +44 (0) 161 767 1912 Reception: +44 (0) 161 767 1111 E-mail: info@polyflor.com

James Haldend



For details on distribution, as well as up to date product and technical information, please visit

www.polyflor.com