

# The clearest choice for barefoot areas!









EE+C















# e.volve/i välv/Verb natural progression



Polysafe" hydro evo ve a clear step forward

Welcome to a new breed of vinyl safety flooring that offers the clearest choice yet in barefoot and continually wet areas. Polysafe Hydro Evolve mixes a fresh palette of subtle, light hues with a nuance in tone that adds sophistication to many commercial and residential interiors. A combination of imperceptible, colour complementary aggregates within the vinyl and a customised pimple emboss for increased safety underfoot gives clear reassurance in specification. For a safe walking surface in areas where continual water is prevalent, step forward with Hydro Evolve.

a clear step forward



Sustainable slip resistance forms the cornerstone of every Polysafe product. Polysafe Hydro Evolve offers all the usual safety credentials but with an added dimension. The use of colour co-ordinated aluminium oxide, coloured quartz and natural recycled aggregates means a carborundum-free appearance that gives a much cleaner, harmonious look. Evolve's use of balanced, aqueous colours allows design schemes and zonal areas to be created that strengthen and aid positive user perceptions of healing, relaxation and comfort whilst offering the all important requisite of continual safety performance in water wet areas.









To aid specification and control colour for design projects, Polysafe Hydro Evolve colours are distinctly measured and referenced with the nearest overall perceived NCS value. The Natural Colour System is an international colour measurement system based around the common language of six elementary colours that are calibrated to enable specifiers to convey colours and select the right colour combinations for a project.

This is complemented by all Hydro Evolve colours being referenced with appropriate Light Reflectance Values (LRVs) using the test standard BS8300:2009. In order to adhere to the Building Regulations Part M and to assist disabled and visually impaired users navigate around a building, designers are required to choose surfaces that contrast visually with their surroundings, with a LRV differential of at least 30 points between wall to floor junctions or exposed edges of sloping floors.

The chosen colour palette in Polysafe Hydro Evolve has also been developed carefully and influenced by colour psychology research.

BLACK: comforting and


protective colour

providing sophistication


and safety




WHITE: represents the healing and cleansing aspect, offering protection, peace and comfort. Offers purity and softness



BLUE: cool and calming colour, to relax and sooth, providing control and clarity, as well as to promote quietness and protection





GREY: promotes a sense of order and peace with sophistication




BEIGE: earthy, subtle richness, creating relaxation, calmness, harmony and tranquility























# Under the microscope - standing the toughest of tests

Polysafe Hydro Evolve has been rigorously tested to ensure its status as a top performer in many heavy commercial or residential areas.



### Slip Resistance - Pendulum Wet Test

The Pendulum test undertaken in wet conditions is the main indicator of in-situ slip resistant performance on safety flooring and is recommended as the main slip test method by the Health & Safety Executive (HSE).

Polysafe Hydro Evolve achieves a wet Pendulum result of 36 and above, meaning full conformance with HSE and UK Slip Group Guidelines and a classification of low slip potential in continually wet pedestrian areas.

Hydro Evolve also meets the in-situ surface roughness result of 20 microns and above meaning that the friction provided by the floor is sufficient to provide a safe surface when the floor is contaminated with water. The surface roughness meter is a complementary test method advocated by the HSE to be used in conjunction with the Pendulum Test.

When tested to the ex-factory barefoot Ramp Test DIN 51097, Polysafe Hydro Evolve achieves a Class B, meaning suitability in shower rooms, pool surrounds, wet changing areas and disinfectant spray areas. Hydro Evolve is also appropriate for areas categorised as Class A to DIN 51097 such as barefoot aisles and walkways.



### European Safety Flooring Standard

Hydro Evolve fully adheres to EN 13845, the European Norm for safety flooring, being classified as an ESb product. This means the product provides enhanced slip properties in barefoot areas. Hydro Evolve is individually certified and fully CE Marked, showing mandatory conformance to slip resistance and fire performance.





### **Environmental Credentials**

Polysafe Hydro Evolve is 100% recyclable, contains recycled material and can be recycled as part of the Recofloor Vinyl Take-Back Scheme. Polyflor is a founding and funding member of this unique industry wide initiative which allows post-consumer offcuts and roll-ends to be put back into new flooring or recycled to form new useful items such as bases for traffic calming products.

Hydro Evolve helps specifiers achieve a positive BREEAM score through the achievement of an A+ BRE Global Generic Environmental Rating when used in major use areas such as healthcare and education.



# Low VOCs

Polysafe Hydro Evolve provides no negative impact to indoor air quality, does not have a strong odour and the VOC emissions are below the very strictly set acceptable levels of the AgBB Emission Chamber Test method. Hydro Evolve's stringent compliance means the product meets a key environmental consideration and aids its selection as a floor finish.

#### Water Tightness R




Polysafe Hydro Evolve is a product fully suited to special wet areas and adheres to the water tightness standard EN 13553 where a strong weld is required to seal the floor and make it impervious to

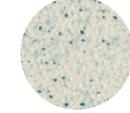
the regular occurrence of water. With a product flexibility second to none, easy installation around drains and other fixtures is ensured alongside trouble-free site formed coving.



Polysafe Hydro Evolve has been independently tested and shown to inhibit the growth of MRSA on the flooring, the major hospital acquired infection. In order to prevent infection, an effective maintenance regime

is recommended. Floorcare details are available at www.polyflor.com







4251 Indus

NCS S 1502-Y

4257 Tigris NCS S 4500-N LRV 27.7 W/R 4257





4253 Colorado

NCS S 3000-N

LRV 44.2

W/R 4253




4255 Black Volta

NCS S 8000-N

LRV 6.4

W/R 4255



4256 Blue Nile NCS S 3010-R90B LRV 33.7 W/R 4256



4252 Amazon NCS S 1502-Y50R LRV 59.3 W/R 4252

4254 Danube NCS S 2010-Y60R LRV 42.2 W/R 4254

W/R = weld rod

#### **Routine maintenance**


Regular spot scrubbing with a deck scrubber is recommended with this product along with machine scrubbing. After neutral or alkaline cleanser has been diluted with water and applied to the floor to react with the soiling, a 165rpm rotary scrubbing machine fitted with a bristle brush, cylindrical machine or deck scrubber is recommended to clean Polysafe Hydro Evolve. The floor slurry should then be picked up by a wet vacuum and then should be rinsed with clean, warm water. The water should then be picked up with a wet vacuum and left to dry thoroughly. In heavily soiled areas, cleanser dilution rates above the manufacturer's recommendation may be required.

Full maintenance information is provided on www.polyflor.com


LRV 58.3 W/R 4251

an

683







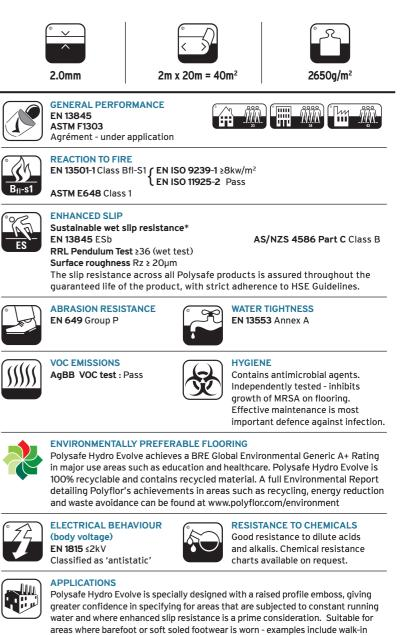




*1*2







room facilities and indoor swimming pool surrounds. As with all Polysafe products, Polysafe Hydro Evolve should not have a polish applied. Polysafe safety flooring ranges are compatible for use with the most commonly used alco-based hand gels and are suitable for steam cleaning on a periodic basis. For clarification and for information regarding handling and installation, adhesives, maintenance, applications and chemical resistance, consult Polyflor Customer Technical Services on +44 (0)161 767 1912, or email tech@polyflor.com. At the date of issue the data presented is correct.

showers, hydrotherapy areas and barefoot recreational areas such as changing

However, Polyflor Ltd. reserves the right to make changes which do not adversely affect performance or quality.

\* For clarification regarding slip resistance, consult Polyflor.

Find Out More... For further information on taking a step forward with Polysafe Hydro Evolve, you can contact Polyflor in a number of ways:



### www.polyflor.com

The Polyflor website is the main resource hub for Polysafe Hydro Evolve product information. View technical information, product imagery or order free samples and literature online directly at: www.polyflor.com/safety

Visit the website and sign up for free e-mail updates or subscribe to latest news RSS feeds





# samples >>>> 0161 767 2551

To obtain free Hydro Evolve product samples, shadecards and product literature contact the Polyflor Samples Direct Hotline on +44(0)161 767 2551 for door to door delivery

# 🔄 Direct E-mail

Contact evolve@polyflor.com with any Hydro Evolve related questions

#### Polyflor Customer Technical Services Division

For advice on all technical product details on Hydro Evolve, including handling and installation, suitable adhesives, maintenance, applications and chemical resistance, consult the Polyflor Customer Technical Services Department on +44(0)161 767 1912 or e-mail: tech@polyflor.com



Follow Polyflor and the latest news on Polysafe Hydro Evolve on social networking applications:



uww.twitter.com/polyflorltd

www.facebook.com/polyflorltd

**Tickr** www.flickr.com - subscribe to Polyflor's photostream feed to see new Hydro Evolve imagery



**Polyflor SMS Alerts** -sign up to free updates, email: news@polyflor.com

You Tube www.youtube.com/polyfloruk - subscribe to Polyflor's channel





#### FalckDesign AB

Energigatan 9, SE-434 23 Kungsbacka, Sweden Tel: +46 (0) 300 15820 E-mail: info@falckdesign.com

objectflor Art und Design Belags GmbH Wankelstraße 50, 50996 Köln, Germany Tel: +49 (0) 2236 966 330 E-mail: info@objectflor.de

#### Polyflor Australia Pty Ltd

59-65 Wedgewood Road, Hallam, Vic 3803, Australia Tel: 1800 777 425 E-mail: sales@polyflor.com.au

# James Halstead Flooring New Zealand Ltd

100 Plunket Ave, Manukau 2104 New Zealand PH: 0800 425 783 E-mail: sales@polyflor.co.nz

#### Polyflor Canada

304 Stone Road West, Suite 550 Guelph, Ontario, N1G 4W4 Canada Tel: +1 519 763 3088 E-mail: acrawford@polyflor.ca

# Polyflor Contract Ltd

Office 12, Business centre "Strela", d. 113, liter B, Ligovsky pr., St.Petersburg, Russia. Tel: +7 812 332 42 02 E-mail: sales@polyflor.ru

#### Polyflor Hong Kong

Room 2409, 24th Floor, New York Life Tower, Windsor House, 311 Gloucester Road, Causeway Bay, Hong Kong Tel: +852 2865 0101 E-mail: anthonylam@polyflor.com.hk

#### Polyflor Ireland

Unit 106, Millennium Trade Park, Ballycoolin, Blanchardstown, Dublin 11 Tel: +353 (1) 864 9304 E-mail: tmockler@polyflor.com Polyflor Middle East PO Box 71862, Dubai, UAE Tel: +971 4 349 1078 E-mail: espm@eim.ae

#### Polyflor Nordic

Kjelsåsveien 168 B, N-0884 Oslo, Norway Tel: +47 23 00 84 00 E-mail: firmapost@polyflor.no

#### Polyflor Polska

Ul Gronowa 22/506, Poznań 61-680, Poland Tel: +48 61 820 3155 E-mail: polyflor@polyflor.com.pl

#### Poly Sales Africa (Pty.) Ltd PO Box 3967, Edenvale 1610, South Africa

South Africa Tel: (27) 11 609-3500 E-mail: info@polyflor.co.za



 POLYFLOR LTD. PO BOX 3 RADCLIFFE NEW ROAD WHITEFIELD MANCHESTER M45 7NR UK

 UK SALES DIRECT: +44 (0)161 767 1122 UK SAMPLE REQUESTS: +44 (0)161 767 2551

 EXPORT SALES DIRECT: +44 (0)161 767 1913 TECHNICAL SUPPORT: +44 (0)161 767 1912

 RECEPTION: +44 (0)161 767 1111 UK FAX: +44 (0)161 767 1128

 EXPORT FAX: +44 (0)161 767 1166 E-MAIL: INFO@POLYFLOR.COM

 WEBSITE: WWW.POLYFLOR.COM

